# 

There is more than 1 version of this model. Page down to identify the version you have.

## **Specifications**

### DESCRIPTION

- Metal construction with chrome plated or brushed chrome finish
- Includes showerhead, arm and flange

#### **OPERATION**

- Handle operates counterclockwise through a 270° arc with off at 6 o'clock and maximum hot at the 9 o'clock position. Shut off in clockwise direction
- Adjustable temperature limit stop to control maximum hot water temperature
- Pressure balancing mechanism maintains selected discharge temperature to ± 2°

### FLOW

Showerhead limited to 2.5 gpm (9.5 L/min)
CARTRIDGE

- Nonmetallic/nonferrous and stainless steel materials
- Accommodates back to back installations

### STANDARDS

• Third party certified by CSA to meet CSA B-125, ASME A112.18.1M and all applicable requirements referenced therein and complies with the applicable requirements of ANSI A117.1

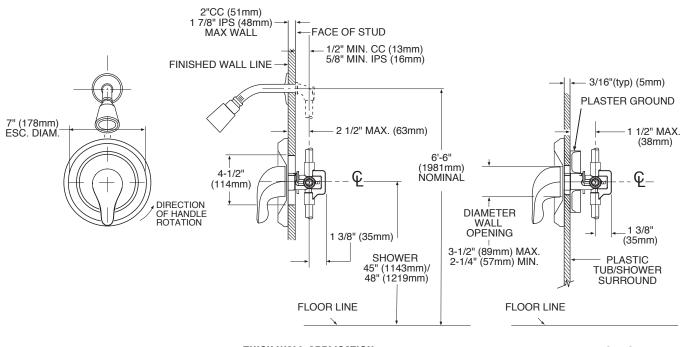
#### WARRANTY

- Lifetime limited warranty against leaks, drips and finish defects to the original consumer purchaser
- 5 year warranty if used in commercial installations



### CHATEAU<sup>®</sup> POSI-TEMP<sup>®</sup> Single-Handle Shower Trim Kit

Models: TL182, TL182BC (Bulk Packed 12 per carton)



THICK WALL APPLICATION

THIN WALL APPLICATION

valve control only.

ADA symbol applies to shower

### **CRITICAL DIMENSIONS**

(DO NOT SCALE)

# 

## **Specifications**

### DESCRIPTION

- Metal construction with chrome plated finish
- Includes showerhead, arm and flange

### OPERATION

- Handle operates counterclockwise through a 270° arc with off at 6 o'clock and maximum hot at the 9 o'clock position. Shut off in clockwise direction
- Adjustable temperature limit stop to control maximum hot water temperature
- Pressure balancing mechanism maintains selected discharge temperature to ± 2°

### FLOW

• Showerhead limited to 2.5 gpm (9.5 L/min) CARTRIDGE

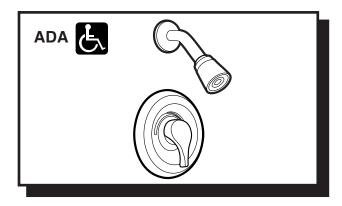
- Nonmetallic/nonferrous and stainless steel materials
- Accommodates back to back installations

### **STANDARDS**

• Third party certified by CSA to meet CSA B-125, ASME A112.18.1M and all applicable requirements referenced therein and complies with the applicable requirements of ANSI A117.1

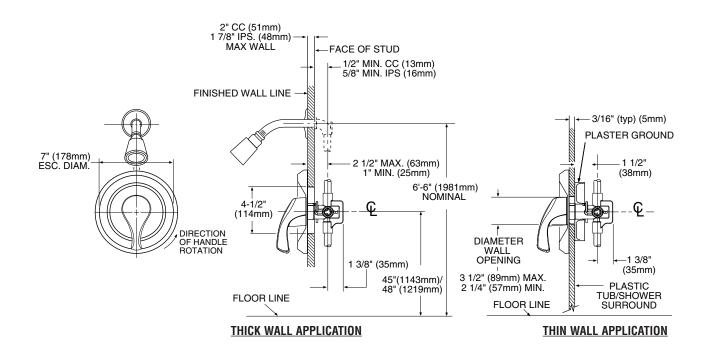
### WARRANTY

- Lifetime limited warranty against leaks, drips and finish defects to the original consumer purchaser
- 5 year warranty if used in commercial installations



### CHATEAU<sup>®</sup> POSI-TEMP<sup>®</sup> Single-Handle Shower Trim Kit

Model: TL182 (Bulk Packed 12 per carton)



### **CRITICAL DIMENSIONS**

(DO NOT SCALE)

ADA symbol applies to shower

valve control only.