

WHEELCHAIR USERS LAVATORY

VITREOUS CHINA

BARRIER FREE

WHEELCHAIR USERS LAVATORY

- Vitreous china
- Front overflow
- For concealed arms support (by others)
- Faucet ledge (faucet not included)

9141.011

Faucet holes on 102mm (4") centers (Illustrated)

9141.029

Faucet holes on 102mm (4") centers

• Extra right-hand hole

9141.035

Faucet holes on 102mm (4") centers

• Extra left-hand hole

9141.911

Faucet holes on 102mm (4") centers

Less overflow

9140.013

Faucet holes on 267mm (10-1/2") centers

9140.021

Faucet holes on 267mm (10-1/2") centers

• Extra right-hand hole

9140.039

Faucet holes on 267mm (10-1/2") centers

• Extra left-hand hole

9140.913

Faucet holes on 267mm (10-1/2") centers

· Less overflow

9140.047

Center hole only

9140.947

Center hole only

*Less overflow

Nominal Dimensions:

508 x 686m

(20" x 27")

Compliance Certifications -

Meets or Exceeds the Following Specifications:

ASME A112.19.2 for Vitreous China Fixture



Top of front rim mounted 864mm (34") from finished floor. MEETS THE AMERICAN DISABILITIES ACT GUIDE-LINES AND ANSI A117.1 ACCESSIBLE AND USEABLE BUILDINGS AND FACILITIES - CHECK LOCAL CODES.



NOTE: Roughing-in information shown on reverse side of page

To Be Specified	То	Ве	Sp	ecified	ł
-----------------	----	----	----	---------	---

- ☐ Color:
- □ Faucet*:
- □ Faucet Finish:
- Supplies with Stop:
- ☐ 1-1/4" Trap:
- □ Nipple:
- ☐ Concealed Arms Support (by others):
- Offset Grid Drain Assembly: 7723.018

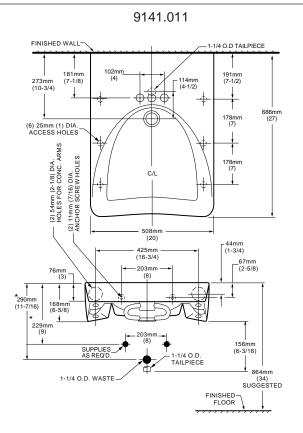
^{*} See faucet section for additional models available

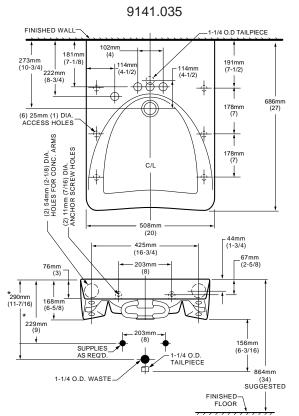


WHEELCHAIR USERS LAVATORY

VITREOUS CHINA

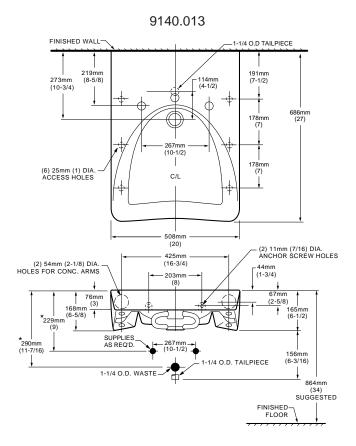
と BARRIER FREE





FINISHED WALL--1-1/4 O.D TAILPIECE 222mm (8-3/4) (6) 25mm (1) DIA. ACCESS HOLES (2) 54mm (2-1/8) DIA. HOLES FOR CONC. ARMS (2) 11mm (7/16) DIA. ANCHOR SCREW HOLES C/L 508mm (20) _67mm (2-5/8) 76mm (3) 203mm *290mm (11-7/16) 229mm (9) 156mm (6-3/16) (34) SUGGESTED 1-1/4 O.D. WASTE FINISHED FLOOR

9141.029

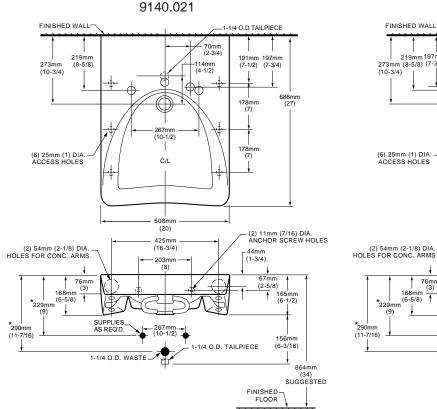


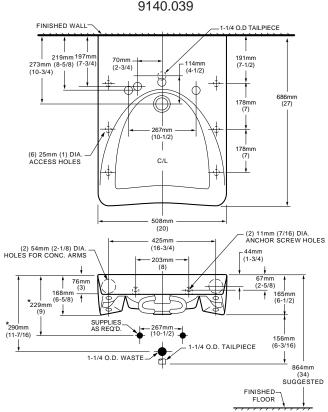


WHEELCHAIR USERS LAVATORY

VITREOUS CHINA

BARRIER FREE







Top of front rim mounted 864mm (34") from finished floor.

MEETS THE AMERICAN DISABILITIES ACT GUIDELINES AND ANSI A117.1 ACCESSIBLE AND USEABLE
BUILDINGS AND FACILITIES - CHECK LOCAL CODES.

NOTES:

* DIMENSIONS SHOWN FOR LOCATION OF SUPPLIES AND "P" TRAP ARE SUGGESTED.

CONCEALED ARM SUPPORT AS REQUIRED TO BE FURNISHED BY OTHERS.

FITTINGS NOT INCLUDED AND MUST BE ORDERED SEPARATELY.
PROVIDE SUITABLE REINFORCEMENT FOR ALL WALL SUPPORTS.

IMPORTANT: Dimensions of fixtures are nominal and may vary within the range of tolerances established by ANSI Standard A112.19.2.

These measurements are subject to change or cancellation. No responsibility is

These measurements are subject to change or cancellation. No responsibility is assumed for use of superseded or voided pages.