### American Standard



### LUCERNE™ WALL-HUNG LAVATORY

VITREOUS CHINA

#### **LUCERNE™ WALL-HUNG LAVATORY**

- Vitreous china
- Front overflow
- D-shaped bowl
- Self-draining deck area with contoured back and side splash shields
- Faucet ledge



- ☐ 0356.028 For exposed bracket support Shown with 4801.862 Amarilis Heritage faucet with Triune Cross handles (not included)
- ☐ 0356.015 For wall hanger (included) or concealed arms support
- **0356.037** For wall hanger (included) or concealed arms support
  - Extra right-hand hole
- O356.073 For wall hanger (included) or concealed arms support
  - Extra left-hand hole



- 0355.027 For exposed bracket support0355.012 For wall hanger (included) or concealed arms support
- ☐ 0355.034 For wall hanger (included) or concealed arms support
  - Extra right-hand hole
- 0355.056 For wall hanger (included) or concealed arms support
  - Extra left-hand hole

#### Single center faucet hole (Illus.):

- O356.041 for exposed bracket support Shown with 1340.000 metering faucet (not included)
- 0356.421 for wall hanger (included) or concealed arms support
- 0356.137 For wall hanger (included) or concealed arms support
  - Extra right-hand hole
- 0356.115 For wall hanger (included) or concealed arms support
  - Extra left-hand hole

Nominal Dimensions:

521 x 464mm (20-1/2" x 18-1/4")

Bowl sizes:

381mm (15") wide, 254mm (10") front to back, 165mm (6-1/2") deep

#### **Compliance Certifications -**

Meets or Exceeds the Following Specifications:

• ASME A112.19.2 for Vitreous China Fixtures



Top of front rim mounted 864mm (34") from finished floor. MEETS THE AMERICAN DISABILITIES ACT GUIDE-LINES AND ANSI A117.1 ACCESSIBLE AND USEABLE BUILDINGS AND FACILITIES - CHECK LOCAL CODES.

NOTE: Roughing-in information shown on reverse side of page



0356.028



0356.041

To Be Specified		
	Color: ☐ White ☐ Bone ☐ Silver ☐ Black	
	☐ Shell	
	Faucet*:	
	Supplies: 🗀 1-1/4" Trap:	
	Nipple:	
	Bracket Support (by others):	
	Concealed Arms Support (by others):	

<sup>\*</sup> See faucet section for additional models available

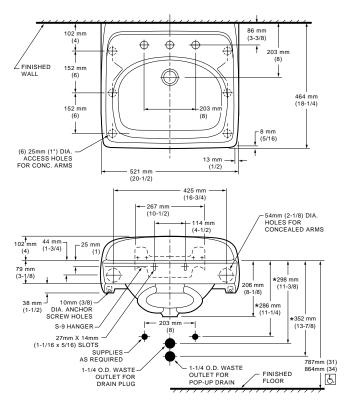


# LUCERNE™ WALL-HUNG LAVATORY

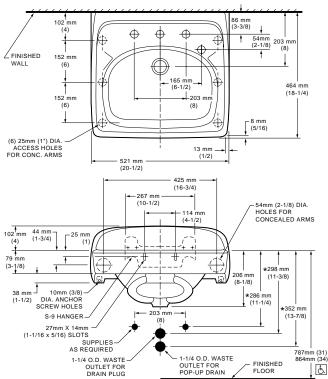
VITREOUS CHINA

### **BARRIER FREE**

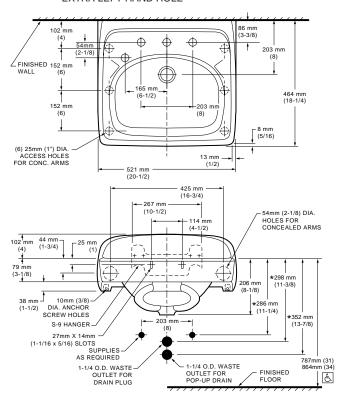
0356.015 8" CTRS FOR WALL HANGER OR CONCEALED ARMS



### 0356.037 8" CTRS FOR WALL HANGER OR CONCEALED ARMS EXTRA RIGHT HAND HOLE



### 0356.073 8" CTRS FOR WALL HANGER OR CONCEALED ARMS EXTRA LEFT HAND HOLE



#### NOTES:

\* DIMENSIONS SHOWN FOR LOCATION OF SUPPLIES AND "P" TRAP ARE SUGGESTED.

LAVATORY DESIGNED TO MEET ADA HANDICAPPED GUIDELINES WITH MOUNTING HEIGHT SET AT 864MM (34") ABOVE FINISHED FLOOR.

PROVIDE SUITABLE REINFORCEMENT FOR ALL WALL SUPPORTS.

FITTINGS NOT INCLUDED AND MUST BE ORDERED SEPARATELY.

CONCEALED ARM SUPPORT AS REQUIRED TO BE FURNISHED BY OTHERS.

IMPORTANT: Dimensions of fixtures are nominal and may vary within the range of tolerances established by ANSI Standard A112.19.2.

These measurements are subject to change or cancellation. No responsibility is assumed for use of superseded or voided pages.

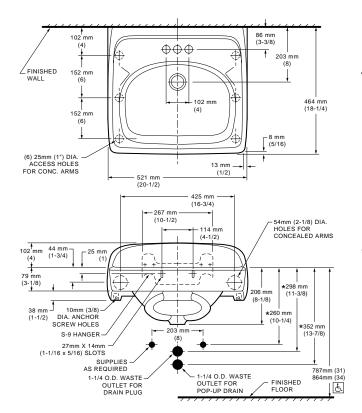


### LUCERNE™ WALL-HUNG LAVATORY

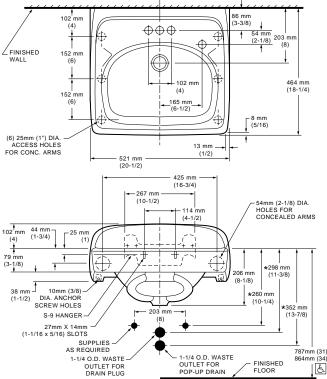
VITREOUS CHINA

### **BARRIER FREE**

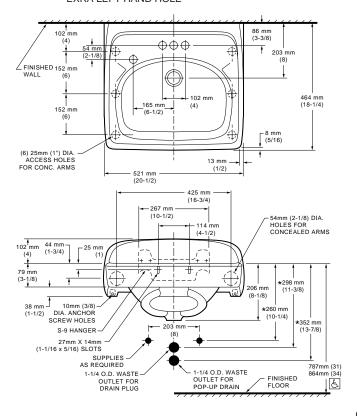
0355.012 4" CTRS FOR WALL HANGER OR CONCEALED ARMS



0355.034 4" CTRS FOR WALL HANGER OR CONCEALED ARMS EXRA RIGHT HAND HOLE



0355.056 4" CTRS FOR WALL HANGER OR CONCEALED ARMS EXRA LEFT HAND HOLE



#### NOTES:

\* DIMENSIONS SHOWN FOR LOCATION OF SUPPLIES AND "P" TRAP ARE SUGGESTED.

LAVATORY DESIGNED TO MEET ADA HANDICAPPED GUIDELINES WITH MOUNTING HEIGHT SET AT 864MM (34") ABOVE FINISHED FLOOR.
PROVIDE SUITABLE REINFORCEMENT FOR ALL WALL SUPPORTS.
FITTINGS NOT INCLUDED AND MUST BE ORDERED SEPARATELY.
CONCEALED ARM SUPPORT AS REQUIRED TO BE FURNISHED BY OTHERS.
IMPORTANT: Dimensions of fixtures are nominal and may vary within the range of tolerances established by ANSI Standard A112.19.2.

These measurements are subject to change or cancellation. No responsibility is assumed for use of superseded or voided pages.

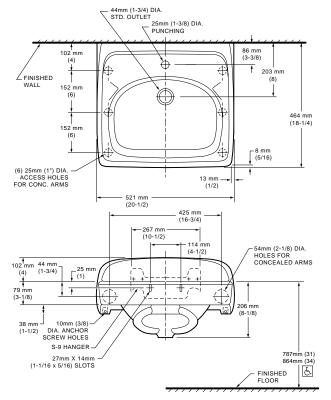


### LUCERNE™ WALL-HUNG LAVATORY

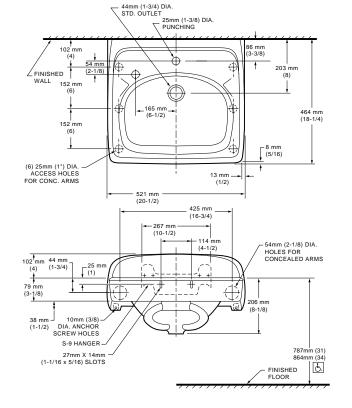
VITREOUS CHINA

### **BARRIER FREE**

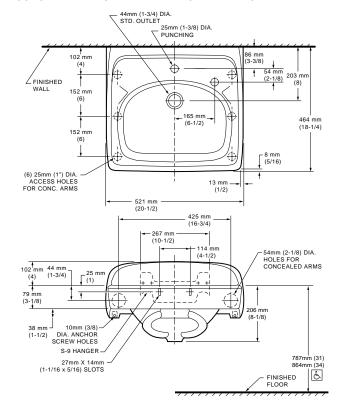
0356.421 SINGLE CENTER HOLE FOR WALL HANGER OR CONCEALED ARMS



0356.115 SINGLE CENTER HOLE FOR WALL HANGER OR CONCEALED ARMS WITH EXTRA LEFT HAND HOLE



0356.137 SINGLE CENTER HOLE FOR WALL HANGER OR CONCEALED ARMS WITH EXTRA RIGHT HAND HOLE



#### NOTES:

\* DIMENSIONS SHOWN FOR LOCATION OF SUPPLIES AND "P" TRAP ARE SUGGESTED.

LAVATORY DESIGNED TO MEET ADA HANDICAPPED GUIDELINES WITH MOUNTING HEIGHT SET AT 864MM (34") ABOVE FINISHED FLOOR.

PROVIDE SUITABLE REINFORCEMENT FOR ALL WALL SUPPORTS.
FITTINGS NOT INCLUDED AND MUST BE ORDERED SEPARATELY.

CONCEALED ARM SUPPORT AS REQUIRED TO BE FURNISHED BY OTHERS.
IMPORTANT: Dimensions of fixtures are nominal and may vary within the range of tolerances established by ANSI Standard A112.19.2.

These measurements are subject to change or cancellation. No responsibility is assumed for use of superseded or voided pages.



## LUCERNE™ WALL-HUNG LAVATORY

VITREOUS CHINA

### **BARRIER FREE**

#### **LUCERNE WALL-HUNG LAVATORY**

- Vitreous china
- Front overflow
- "D" shaped bowl
- Self-draining deck area with contoured back and side splash shields
- Faucet ledge.
   Both shown with 1340.000 metering faucet (not included)

### Single faucet hole on right:

0356.066 for exposed bracket support
 0356.439 for wall hanger (included) or concealed arms support

Nominal Dimensions: 521 x 464mm (20-1/2" x 18-1/4")

Bowl sizes: 381mm (15") wide, 254mm (10") front to back, 171mm (6-3/4") deep

## Compliance Certifications - Meets or Exceeds the Following Specifications:

ASME A112.19.2 for Vitreous China Fixtures



To Be Specified	
	Faucet*:
	Gooseneck Spout: 7522.055
	Faucet Finish:
	Knee Action Mixer: 7676.029
	Double Pedal Valve: 7679.012 (wall mounted)
	Grid Drain: 2411.015
	Trap:
	Nipple:
	Bracket Support (by others):
	Flex Tempered Supply (by others):
	Concealed Arms Support (by others):

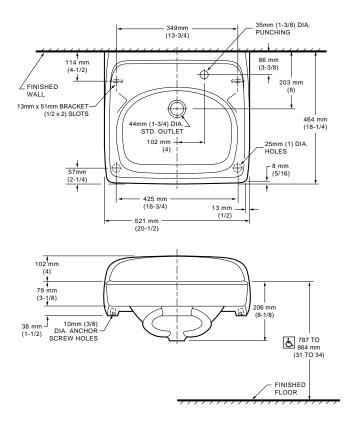
**NOTE:** Roughing-in information shown on reverse side of page

F

Top of front rim mounted 864mm (34") from finished floor. MEETS THE AMERICAN DISABILITIES ACT GUIDE-LINES AND ANSI A117.1 ACCESSIBLE AND USEABLE BUILDINGS AND FACILITIES - CHECK LOCAL CODES.

<sup>\*</sup> See faucet section for additional models available Available in White only

VITREOUS CHINA





Top of front rim mounted 864mm (34") from finished floor. MEETS THE AMERICAN DISABILITIES ACT GUIDE-LINES AND ANSI A117.1 ACCESSIBLE AND USEABLE **BUILDINGS AND FACILITIES - CHECK LOCAL CODES.** 

PROVIDE SUITABLE REINFORCEMENT FOR ALL WALL SUPPORTS. FITTINGS NOT INCLUDED AND MUST BE ORDERED SEPARATELY. CONCEALED ARMS SUPPORT AND EXPOSED BRACKET SUPPORT AS REQUIRED TO BE FURNISHED BY OTHERS.

IMPORTANT: Dimensions of fixtures are nominal and may vary within the range of tolerances established by ANSI Standard A112.19.2.
These measurements are subject to change or cancellation. No responsibility is assumed

for use of superseded or voided pages.