

GENERAL

Highest quality sink bowls seamlessly formed of #18 gauge, type 304 (18-8) nickel bearing stainless steel. Self-rimming.

DESIGN FEATURES

LR(Q) Bowl Depth: 8-1/8".

- LRAD(Q) Bowl Depth: 5-1/2", 6" or 6-1/2".
- Coved Corners: 1-3/4" vertical and horizontal radius.

Bowl Recess: 3/8" drop ledge with a raised faucet deck. Finish: Exposed surfaces are hand blended to a lustrous highlighted satin finish.

Underside: LR(Q)3322 is fully protected by Sound Guard[®] undercoating to dampen sound and prevent condensation. LRAD(Q)3322 is fully undercoated to dampen sound and prevent condensation.

OTHER

LR(Q)3322 Drain Openings: 3-1/2" and centered in bowls as illustrated.

LRAD(Q)3322 Drain Openings: 3-1/2" and located centered left-to-right and off-center front-to-back as illustrated.

NOTE: Unless otherwise specified, sink is furnished with 4 faucet holes as shown.

OPTIONAL ACCESSORIES

Rinsing Baskets: LKRB1611 or LKERBSS.

Bottom Grids: LKBG1613 for LR(Q)3322, LKOBG1613 for LRAD(Q)3322.

Cutting Boards: CB1613, CB1713, CBR1316 or CBS1316.

These sinks comply with ANSI Standard A112.19.3M.



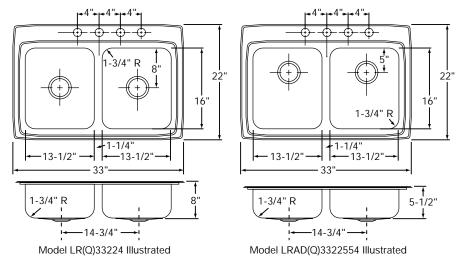
These sinks are listed by the International Association of Plumbing and Mechanical Officials as meeting the requirements of the Uniform Plumbing Code.

SINK DIMENSIONS (INCHES)*

U-Channel Model	Quick-Clip® Model	Overall		Inside Bowl			Cutout in Countertop (1 ¹ /2" Radius Corners)		No. of 1½" Dia. Faucet Holes	31/2" Drain" Opening (see above	Minimum Cabinet	Ship. Wt.
Number	Number	L	W	L	W	D	L	W	4" Center	for details)	Size	Lbs.
LR3322	LRQ3322	33	22	13 ¹ /2	16	8 ¹ /8	323/8	21 ³ /8	1, 2, MR2, 3, 4 or 5	Centered	36	23
LRAD3322	LRADQ3322	33	22	13 ¹ /2	16	**	32 ³ /8	21 ³ /8	1, 2, MR2, 3, 4 or 5	Off-Centered	36	23

*Length is left to right. Width is front to back.

**Available in 5-1/2", 6" and 6-1/2" depths. Please consult your sales representative for other depths or modifications.



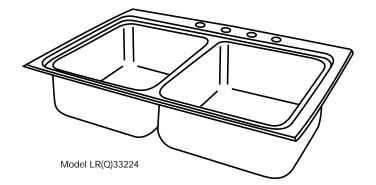
THIS PRODUCT, AS CONSTRUCTED IS SUBJECT TO INTERPRETATION OF A.D.A. REQUIREMENTS. THE UNOBSTRUCTED KNEE SPACE REQUIRED TO SATISFY A.D.A. STANDARDS MAY NOT BE DESIRABLE.

ALL DIMENSIONS IN INCHES, TO CONVERT TO MILLIMETERS MULTIPLY BY 25.4.

In keeping with our policy of continuing product improvement, Elkay reserves the right to change product specifications without notice.

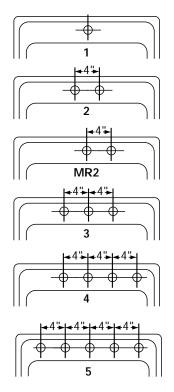
This specification describes an Elkay product with design, quality and functional benefits to the user. When making a comparison of other producers' offerings, be certain these features are not overlooked.

2222 Camden Court Oak Brook, IL 60523

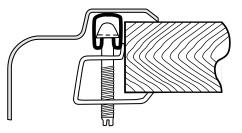




HOLE DRILLING CONFIGURATIONS



U-Channel Type Mounting System



Quick-Clip® Mounting System

