
Liberty Pumps

240-Series



Cast Iron Submersible Sump Pumps

1/4 hp 1-1/2" Discharge

The most advanced 1/4 hp pump available!

Features:

- Unique one-piece cast iron housing
- Peripheral port inlets eliminate bottom suction
- 304 stainless steel intake plate
- Quick-disconnect 10' standard power cord allows replacement of cord in seconds without breaking seals to motor. (25' length optional)
- Available in three switch styles including Liberty's VMF switch (U.S. Patent # 5324171)

Models:

240 Manual

241 Wide-Angle Float, Quick Disconnect

243 Wide-Angle Float, Series Plug 247 VMF, Vertical Magnetic Float

Wide-Angle Floats are mercury-free, mechanically activated.

innovate.

Available with Wide-Angle Switch

240-SERIES

A 1/4 hp Sump Pump for Professionals!

ALL MODELS FEATURE:

- Rugged 1/4 hp motor, oil filled with thermal overload protection
- 1/4" solids handling
- 1-1/2" discharge
- Hermetically sealed motor and switch cavities, and permanently lubricated bearings
- Liberty's UNI-BODY casting a solid, one-piece housing that eliminates the lower motor seal ring found on other pumps
- Integral, mid-mounted "peripheral-port" inlets eliminate bottom suction of debris and foreign material
- Maximum Fluid Temperature: 140°F

- Stainless steel volute intake plate, internally mounted. Will not corrode.
- 8 vane, glass reinforced thermoplastic impeller, Non-clog design.
- Quick-disconnect 10' standard power cord allows replacement of cord in seconds without breaking seals to motor. (25' length optional)
 For 25' cord option, add a "-2" suffix to model number. Example: 247-2 for Model 247 with 25' cord.
- Fasteners all non-corrosive stainless steel
- · Stainless steel rotor shaft
- 2 YEAR LIMITED WARRANTY

MOTOR SPECIFICATIONS:

1/4 hp 115V 6.0 amps 60Hz 3400 RPM Thermally Protected & Permanently Lubricated

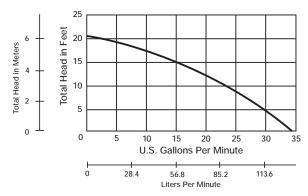
DIMENSIONAL DATA:

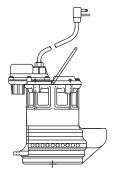
Weight: 21 LBS.

Height: 10"

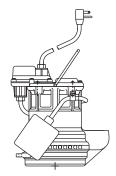
Major Width: 9.0" (manual model 240)

PERFORMANCE CURVE

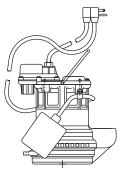




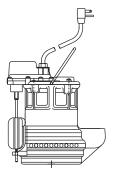
Model 240 Manual, no switch.



Model 241
Quick-disconnect
wide-angle float,
mercury-free.



Model 243 Wide-angle float with series (piggy-back) plug, allows manual operation of pump.



Model 247 VMF (U.S. Patent #5324171) VMF switch, magnetically operated vertical float – operates in a 10" diameter sump.



Specifications subject to change without notice.