

DESCRIPTION

 Metal construction with a chrome plated, chrome/LifeShine® polished brass, brushed chrome, LifeShine® polished brass, or glacier finish

• 1/2" IPS connections

OPERATION

Pivot action lever style handle

 Temperature controlled through 180° degree arc of handle travel

FLOW

Aerator is limited to 2.2 gpm max (8.3 L/min)

CARTRIDGE

- 1225 cartridge design
- Nonmetallic/nonferrous and stainless steel material
- Can accommodate reversed piping and back to back installations

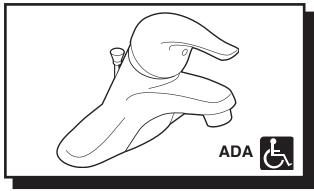
STANDARDS

- Third party certified by CSA to meet CSA B-125, ASME A112.18.1M and all applicable requirements referenced therein and complies with the applicable requirements of ANSI A117.1
- Certified to ANSI/NSF 61/9
- Complies with California Proposition 65 and with the Federal Safe Water Drinking Act

WARRANTY

- Lifetime limited warranty against leaks, drips and finish defects to the original consumer purchaser
- 5 year warranty if used in commercial installations

NOTE: THIS FAUCET IS DESIGNED TO BE INSTALLED THRU 3-1" DIA. HOLES, 2" ON CENTER



CHATEAU®
Single-Handle Lavatory Faucet

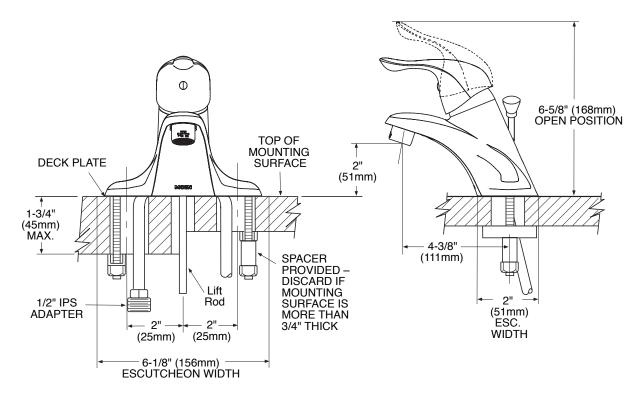
with Metal Waste Assembly Models: L4621, L4621CP, L4621BC, L4621P

> Bulk Pack Models (12 Per Carton) L64620, L64621P, L64621W

with 50/50 Waste Assembly
Bulk Pack Model (12 Per Carton)
L64621

<u>Less Waste</u> Model: L4601

Bulk Pack Model (12 Per Carton) L64601



CRITICAL DIMENSIONS

(DO NOT SCALE)



DESCRIPTION

 Metal construction with a chrome plated, Chrome/LifeShine® polished brass, LifeShine® polished brass, or glacier finish
 1/2" IPS connections

OPERATION

- Pivot action lever style handle
- Temperature controlled through 180° degree arc of handle travel

FLOW

Aerator is limited to 2.2 gpm max (8.3 L/min)

CARTRIDGE

- 1225 cartridge design
- Nonmetallic/nonferrous and stainless steel material
- Can accommodate reversed piping and back to back installations

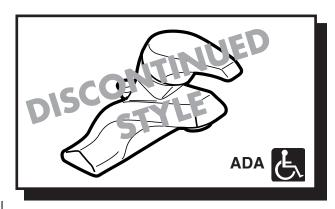
STANDARDS

- Third party certified by CSA to meet CSA B-125, ASME A112.18.1M and all applicable requirements referenced therein and complies with the applicable requirements of ANSI A117.1
- Certified to ANSI/NSF 61/9
- Complies with California Proposition 65 and with the Federal Safe Water Drinking Act

WARRANTY

- Lifetime limited warranty against leaks, drips and finish defects to the original consumer purchaser
- 5 year warranty if used in commercial installations

NOTE: THIS FAUCET IS DESIGNED TO BE INSTALLED THRU 3-1" DIA. HOLES, 2" ON CENTER



CHATEAU®
Single-Handle Lavatory Faucet

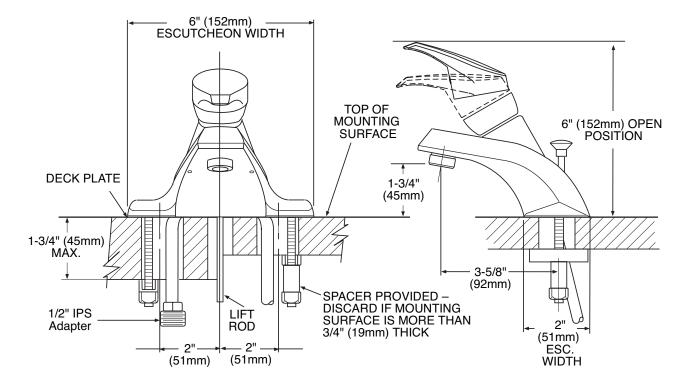
with Metal Waste Assembly Models: L4621, L4621CP, L4621P, L4621W

Bulk Pack Models (12 Per Carton) L64620, L64621P, L64621W

with 50/50 Waste Assembly
Bulk Pack Model (12 Per Carton)
L64621

<u>Less Waste</u> Model: L4600, L4601

Bulk Pack Model (12 Per Carton) L64601



CRITICAL DIMENSIONS

(DO NOT SCALE)