

PENNINGTON_{TM}

Features

- · Vitreous china
- Drop-in
- ADA compliant when installed in a 21" (533 mm) minimum depth countertop
- Optional soap dispenser hole on left (-L) or right (-R)
- With or without overflow
- 8" (203 mm) centers
- 20-1/4" (514 mm) x 17-1/2" (445 mm)

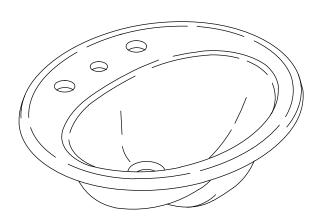
Codes/Standards Applicable

Specified model meets or exceeds the following:

- ADA
- ASME A112.19.2/CSA B45.1
- ICC/ANSI A117.1



ADA



Colors/Finishes

- 0: White
- Other: Refer to Price Book for additional colors/finishes

Accessories

• CP: Polished Chrome

Specified Model

Model	Description	Colors/Fin	ishes
K-2196-8	Countertop bathroom sink, less soap dispenser hole; with overflow	□ 0	☐ Other
K-2196-8L	Countertop bathroom sink with soap dispenser hole on left; with overflow	0	☐ Other
K-2196-8R	Countertop bathroom sink with soap dispenser hole on right; with overflow	0	☐ Other
K-2196-8N	Countertop bathroom sink, less soap dispenser hole; less overflow	□ 0	☐ Other
K-2196-8K	Countertop bathroom sink with soap dispenser hole on right; less overflow	0	☐ Other
K-2196-8F	Countertop bathroom sink with soap dispenser hole on left; less overflow	0	☐ Other

Product Specification

Recommended Accessories

P-Trap

□ CP

Page 1 of 2 1007353-4-**E**

K-8998

PENNINGTON_{TM}

Technical Information

Fixture:*	Basin area	Water depth
Bathroom sink	16" (406 mm) x 11" (279 mm)	4" (102 mm)
Drain	Ø 1-3/4" (44 mm)	
hole		
* Approximate measurements for comparison only.		

* Approximate	measurements	for	comparison	only.

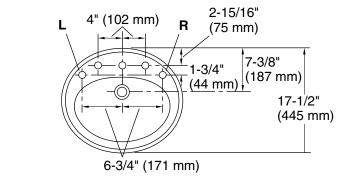
Holes	Spout	Faucet	Soap dispenser
	1-3/8"	Ø 1-3/8"	Ø 1-1/4"
	Ø (35 mm)	(35 mm)	(32 mm)

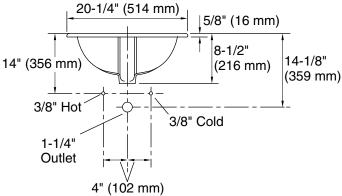
Included components:	
Cut-out template	1002970-7

Installation Notes

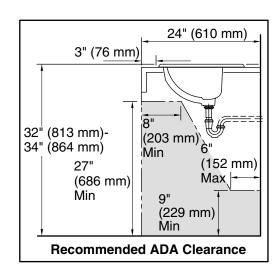
Install this product according to the installation guide.

NOTICE: Countertop manufacturer or cutter must use the cut-out template provided with the product, or a current one provided by Kohler Co. (call 1-800-4-KOHLER). Kohler Co. is not responsible for cutout errors when the incorrect cut-out template is used.





Standard Installation



Product Diagram