

PENNINGTON_{TM}

Features

- Drop-in
- ADA compliant when installed in a 21" (533 mm) minimum depth countertop
- Optional soap dispenser hole on left (-L) or right (-R)
- With or without overflow
- Vitreous china
- 4" (102 mm) centers
- 4" (102 mm) centers
- 20-1/4" (514 mm) x 17-1/2" (445 mm)

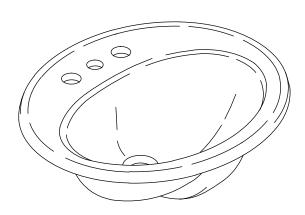
Codes/Standards Applicable

Specified model meets or exceeds the following:

- ADA
- ASME A112.19.2/CSA B45.1
- ICC/ANSI A117.1

COUNTERTOP BATHROOM SINK K-2196

ADA



Colors/Finishes

- 0: White
- Other: Refer to Price Book for additional colors/finishes

Accessories

• CP: Polished Chrome

Specified Model

Model	Description	Colors/Finishes	
K-2196-4	Countertop bathroom sink, less soap dispenser hole; with overflow	0	☐ Other
K-2196-4L	Countertop bathroom sink with soap dispenser hole on left; with overflow	0	□ Other
K-2196-4R	Countertop bathroom sink with soap dispenser hole on right; with overflow	0	☐ Other
K-2196-4N	Countertop bathroom sink, less soap dispenser hole; less overflow	□ 0	☐ Other
K-2196-4K	Countertop bathroom sink with soap dispenser hole on right; less overflow	0	☐ Other
K-2196-4F	Countertop bathroom sink with soap dispenser hole on left; less overflow	0	☐ Other

Recommende	d Accessories	
K-8998	P-Trap	□СР

Product Specification

PENNINGTON_{TM}

Technical Information

Fixture:*	Basin area	Water depth
Bathroom sink	16" (406 mm) x 11" 279 mm)	4" (102 mm)
Drain hole	Ø 1-3/4" (44 mm)	

* Approximate measurements for comparison on	* Approximate	measurements	for	comparison	only
--	---------------	--------------	-----	------------	------

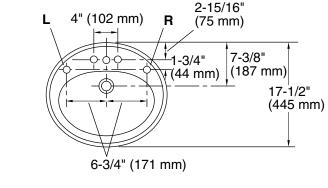
Holes	Spout	Faucet	Soap dispenser
	Ø 1-1/4"	Ø 1-1/4"	Ø 1-1/4"
	(32 mm)	(32 mm)	(32 mm)

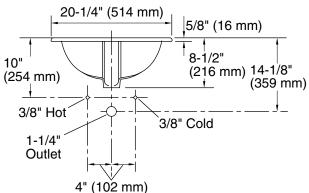
Included components:	
Cut-out template	1002970-7

Installation Notes

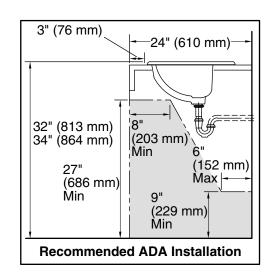
Install this product according to the installation guide.

NOTICE: Countertop manufacturer or cutter **must** use the cut-out template provided with the product, or a current one provided by Kohler Co. (call 1-800-4-KOHLER). Kohler Co. is not responsible for cutout errors when the incorrect cut-out template is used.





Standard Installation



Product Diagram

