Central Brass.

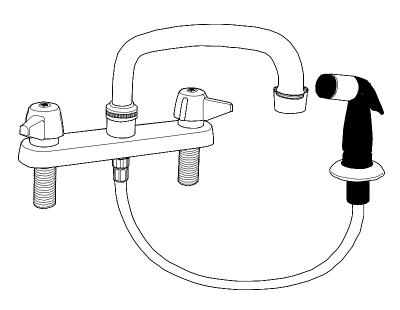
The Easy Choice 2950 East 55th St. Cleveland, Ohio 44127 Phone: (216) 883-0220 Fax: (216) 883-0875 www.CentralBrass.com

MODEL NO. <u>0126-A</u> KITCHEN TOPMOUNT

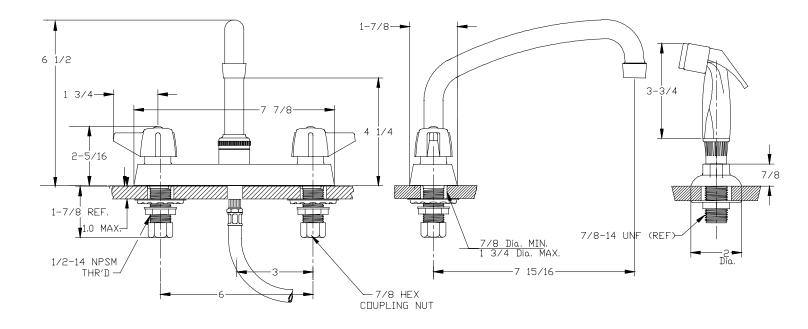
The 6-inch center topmounted kitchen faucet has a cast brass body that is copper, nickel and chrome plated. The compression stems are all brass with a double O-Ring seal and rubber seat washer. The canopy handles are zinc die cast with a chrome plated finish. The 8-inch swivel spout is brass with a chrome plated finish and is fitted with a water saving aerator that limits the flow rate. The O-Rings and seals are rubber. The faucet has a spray rinse attatchment that is connected with a 48-inch nylon hose with a chrome plated hose guide.

Flow Rate: 2.2 GPM @ 60 psi ADA Compliant and Meets ASME A112.18.1M ANSI/NSF 61/Section 9 Certified





Installation Drawing





The Easy Choice 2950 East 55th St. Cleveland, Ohio 44127 Phone: (216) 883-0220 Fax: (216) 883-0875 www.CentralBrass.com

MODEL NO. <u>0126-A</u> KITCHEN TOPMOUNT

Suffix Options & Accessories



Villager Lever



K-512-02 (chrome) K-512-15 (white)



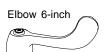
Faucets with lever, wrist or elbow handles with compression or ceramic stem cartridges are ADA compliant.

Brass Lever

G-1143-C (cold)

G-1143-H (hot)

Wrist 4-inch



G-4147 (4-inch) G-4149 (6-inch) Acrylic




G-506-1C (cold) G-506-1H (hot) Silver Crown Acrylic

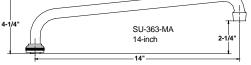


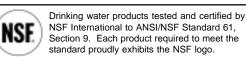
G-504-1C (cold) G-504-1H (hot)

Spout variations available

- A2 Suffix
 - 10-inch Brass Tube Spout 3 - Suffix
- A3 Suffix 12-inch Brass Tube Spout
- A4 Suffix 14-inch Brass Tube Spout









Cast Brass Spout Extension Accessory 2-1/2" SU-2775-R-02 7-inch

Central Brass.

The Easy Choice 2950 East 55th St. Cleveland, Ohio 44127 Phone: (216) 883-0220 Fax: (216) 883-0875 www.CentralBrass.com

MODEL NO. <u>0126-A</u> KITCHEN TOPMOUNT

Parts Breakdown

(23)

(22)

(21) (20)

(19)

(18)

(17) (16)

(15) (14) (12)

f na mana

#	Part#	Description
1	4015-BAR	Brass Coupling Nut
2	7133-AZ	Zinc Dichromate Locknut
3	54	Steel Crowfoot Washer
4	2158-AN	Brass Faucet Body
5	263-BC	Bronze Seat
6	1028-Y	Nylon Gasket
7	104	Brass Seat Washer Screw
8	901-WN	Seat Washer
9	453-FL	Brass Left Thread O-Ring Stem
9	453-FR	Brass Right Thread O-Ring Stem
10	1038-453	O-Ring

П

(24)

(13)

(12

(11

(10)

(3)

(2)

(1

#	Part#	Description
11	453-EWC	Brass Left Thread O-Ring Bonnet
11	453-EWH	Brass Right Thread O-Ring Bonnet
12	523-C	Handle Indexed "C"
12	523-Н	Handle Indexed "H"
13	107-F	Brass Phillips Head Screw
14	1038-IN	O-Ring
15	266-AD	Diverter Adapter
16	266-D	Diverter
17	266-S	Diverter Seal
18	266-C	Diverter Casing
19	1038-DIV	O-Ring
20	1038-KN	O-Ring
21	166-FN	Stainless Steel Snap Ring
22	PF-782-DES	Brass Spout Nut
23	PF-363-RA	Brass Swivel Spout
24	30-M	Female Aerator
25	SU-453-EL	Left Thread O-Ring Stem Assembly
25	SU-453-ER	Right Thread O-Ring Stem Assembly
26	266-A	Hose & Spray
27	SU-2987-DA	Hose Guide

The parts listed in the parts breakdown above may not be offered separately as replacement parts. Please review the Replacement Parts page for the authorized replacement parts that are available for this item.

-(26)

(27)