TWV30 /TWV3S Tankless Water Heater Hot/Cold Service Valves

Design Features:

- Compact design ideal for recessed and cover box installations
- Captive coupling nut & washer reduces opportunity for component loss making installation easier
- Captive washer won't kink or tear during installation
- Forged, one-piece construction reduces the potential for pinhole leaks
- Integrated drain valve with independent, ¼ turn operation allows quick system diagnostic testing and maintenance
- **Built-in side port** for the pressure relief valve reduces the number of connections & simplifies the installation
- **Right-sized handles, color-coded** for immediate system identification. Perfect for tight installations
- 100% Compliant

Operating Specifications:

Temperature:40°- 180° FPressure:125 PSI maximum

Standard

MATERIAL SPECIFICATIONS				
Valve Body	Forged brass			
Stem	Brass			
Handle	Aluminum, coated			
Handle Screw	Steel, zinc plated			
Flat Seal	Rubber			
Coupling Nut	Forged brass			
Drain Cap	Forged brass			
Cap Gasket	Rubber			
Seat	PTFE			
Ball	Brass, chrome plated			

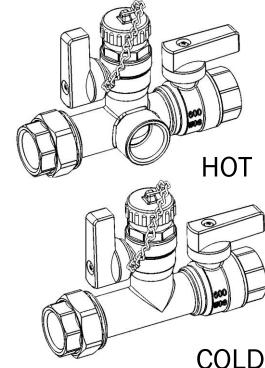
Compliant

MATERIAL SPECIFICATIONS					
Valve Body	Compliant forged brass				
Stem	Compliant brass				
Handle	Aluminum, coated				
Handle Screw	Steel, zinc plated				
Flat Seal	Rubber				
Coupling Nut	Forged brass				
Drain Cap	Forged brass				
Cap Gasket	Rubber				
Seat	PTFE				
Ball	Compliant brass, chrome plated				

This specification and all information contained herein is the confidential and exclusive property of BrassCraft Manufacturing, and shall not be disclosed to others without the written consent of BrassCraft Mfg. This specification must be returned to BrassCraft Mfg. if requested.



300.40_TWV30 Redesign_Tnklss Wtr Htr Svc Vlv_IPS x IPS_REV 7/14



Use: For use in potable water distribution systems for water flow control. Valves connect directly to cold water inlet and hot water outlet of the tankless water heater. Use for appliance maintenance and emergency shut-off.

TWV30 /TWV3S Tankless Water Heater Hot/Cold Service Valves

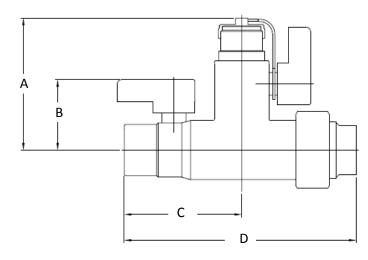
Standard Part Listing:

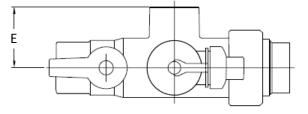
TWV30	3/4" IPS x 3/4" IPS Hot/Cold Service Valves Only
TWV30R	3/4" IPS x 3/4" IPS Hot/Cold Service Valve Kit w/ 200K Pressure Relief Valve
TWV3S	3/4" Sweat x 3/4" IPS Hot/Cold Service Valves Only
TWV3SR	3/4" Sweat x 3/4" IPS Hot/Cold Service Valve Kit w/ 200K Pressure Relief Valve

Compliant Part Listing:

- TWV30X 3/4" IPS x 3/4" IPS Hot/Cold Service Valves Only
- TWV30RX 3/4" IPS x 3/4" IPS Hot/Cold Service Valve Kit w/ 200K Pressure Relief Valve
 - TWV3SX 3/4" Sweat x 3/4" IPS Hot/Cold Service Valves Only

TWV3SRX 3/4" Sweat x 3/4" IPS Hot/Cold Service Valve Kit w/ 200K Pressure Relief Valve





PART SPECIFICATIONS (Inches)								
Model	DIM. A	DIM. B	DIM. C	DIM. D	DIM. E*			
TWV30 / TWV30R	3.03	1.76	2.60	5.61	1.09			
TWV3S / TWV3SR	3.03	1.76	2.60	5.61	1.09			

*Dimension for hot valve with pressure relief valve port

Listings and Certifications:

- CSA verified to WOG 600 rating
- IAPMO listed to NSF/ANSI 61-2010 (File # N-5427) and IGC 157-2010 (File # 5427)
- Compliant product manufactured in compliance with section 116875 of the California Health & Safety Code. IAPMO File # 6242



This specification and all information contained herein is the confidential and exclusive property of BrassCraft Manufacturing, and shall not be disclosed to others without the written consent of BrassCraft Mfg. This specification must be returned to BrassCraft Mfg. if requested.



300.40_TWV30 Redesign_Tnklss Wtr Htr Svc Vlv_IPS x IPS_REV 7/14