

Light Duty Commercial Ultra Low NOx High Input Gas Water Heater

The Ultra Low NOx High Input Models Feature:

- Bradford White ICON System®—ntelligent gas control with proven millivolt powered technology and built-in piezo igniter. A standard, off the shelf thermopile converts heat energy from the pilot flame into electrical energy to operate the gas valve and microprocessor. No need for external electricity.
 - Enhanced Performance—Proprietary algorithms provide enhanced First Hour Rating and tighter temperature differential.
 - Advanced Temperature Control System
 —Microprocessor constantly monitors and controls burner operation to maintain consistent and accurate water temperature levels.
 - Intelligent Diagnostics—Exclusive multicolor LED light indicates operation status/service required.
- Ultra Low NOx Burner with Primary and Secondary Air Distribution Devices—Ensures proper air to gas ratio for reduction of NOx generated by the combustion process.
- Maintenance-Free—No regular cleaning of air inlet openings or flame arrestor is required under normal conditions (ULG250H553N only).
- **Sight Window**—Offers a view into the combustion chamber to observe the operation of the pilot and burner.
- Factory-Installed Hydrojet® Total Performance System—Sediment reducing device that also increases first hour rating of hot water while minimizing temperature build-up in tank.
- Vitraglas® Lining—An exclusively engineered enamel formula that provides superior tank protection from the highly corrosive effects of hot water. This formula (Vitraglas®) is fused to the steel surface by firing at a temperature of over 1600°F (871°C).
- More Precise Temperature Control—With an adjustable temperature up to 180°F (82°C).
- Side Connections—3/4" (19mm) NPT tappings allow an easy connection for space heating applications (potable water only).
- Insulation System—Non-CFC foam covers the sides and top of the tank, reducing heat loss. This results in less energy consumption, improved efficiencies, and jacket rigidity
- Pedestal Base—Rugged and durable base allows easy transport and positioning, while providing corrosion-resistant contact with floor.
- Water Connections—3/4" (19mm) NPT factory-installed true dielectric fittings extend water heater life and simplify water line connections.
- Protective Magnesium Anode Rod—Provides added protection against corrosion for long-term, trouble-free service.
- Hand Hole Cleanout—Allows inspection of tank interior and facilitates the removal of sediment deposits (ULG2100H803N models only).
- 4" (107 mm) "Snap Lock" Draft Diverter
- T&P Relief Valve—Installed.
- Low Restrictive Brass Drain Valve—Durable tamper proof design.
- Design Certified by CSA International (formerly AGA/CGA).
- ULG250H553N Complies with the latest Ultra Low NOx requirement (10 ng/J NOx limit), ULG275H763N / ULG2100H803N (14 ng/J NOx limit).



Photo is of ULG275H763N

FEATURING:















3 or 5 Year Limited Tank Warranties / 1-Year Limited Warranty on Component Parts.

For more information on warranty, please visit www.bradfordwhite.com
For products installed in USA, Canada, and Puerto Rico. Some states do not allow limitations on warranties. See complete
copy of the warranty included with the heater.

Light Duty Commercial Ultra Low NOx High Input Gas Water Heater

Ultra Low NOx Models

NATURAL GAS

Meet or exceed ASHRAE 90.1b (current standard) C.E.C. Listed Recovery efficiency ranging up to 79%

Model Number	Nominal Gal. Capacity U.S. Imp. Gal. Gal.	DOE Rated Storage Volume (Gal.)	Input BTU/Hr.	First Hour Rating (Gal.)	Uniform Energy Factor	Recov 100°F U.S. GPH		Model Number			Input kW	First Hour Rating (Liters)	Uniform Energy Factor	nergy Liters/	
ULG250H553N	48 40	46	55,000	110	0.64	53	44	ULG250H553N	182	174	16.1	417	0.64	223	
ULG275H763N	75 63	72	76,000	135	0.59	74	62	ULG275H763N	284	273	22.3	512	0.59	280	
ULG2100H803N	100 83	95	80,000	157	0.57	78	65	ULG2100H803N	379	360	23.4	595	0.57	295	

Model Number	A Floor to Flue Conn. in.	B Jacket Dia. in.	C Vent Size in.	D Floor to T&P Conn. in.	E Floor to Gas Conn. in.	F Floor to Top of Heater in.	G Floor to Water Conn. in.	H Depth in.	J C/L of Water Conn. in.	K Floor to Space Heating Inlet in.	L Floor to Space Heating Outlet in.	M Water Conn. NPT in.	R Space Heating Conn. Size in.	S Gas Conn. Size in.	Approx. Shipping Weight Ibs.
ULG250H553N	601/2	22	4	49 13/16	113/8	56 5/8	587/8	261/2	11	13 5/16	4913/16	3/4	3/4	1/2	193
ULG275H763N	643/4	26	4	535/16	15 ¹ / ₁₆	60 3/8	6115/16	299/16	11	16 ⁵ /8	535/16	1	1	1/2	263
ULG2100H803N	725/16	281/4	4	60 3/8	161/2	66 3/8	695/8	3113/16	16	183/4	5111/16	1 1/4	11/4	1/2	424
Model Number	A Floor to Flue Conn. mm.	B Jacket Dia. mm.	C Vent Size mm.	D Floor to T&P Conn. mm.	E Floor to Gas Conn. mm.	F Floor to Top of Heater mm.	G Floor to Water Conn. mm.	H Depth mm.	J C/L of Water Conn. mm.	K Floor to Space Heating Inlet mm.	L Floor to Space Heating Outlet mm.	M Water Conn. NPT mm.	R Space Heating Conn. Size mm.	S Gas Conn. Size mm.	Approx. Shipping Weight kg.
ULG250H553N	1537	559	102	1265	289	1438	1495	673	279	338					
											1265	19	19	13	88
ULG275H763N	1645	660	102	1354	383	1534	1573	751	279	422	1354	25	25	13	119

Available in Natural Gas only.

ULG2100H803N

For 5 year models, change suffix from "3" to "5".

718

102

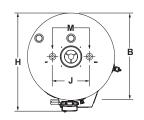
1534

419

1686

1837

* Based on manufacturer's rated thermal efficiency. Uniform Energy Factor and First Hour Rating is based on the latest AHRI directory listings.



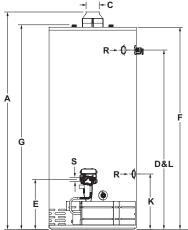
1768

808

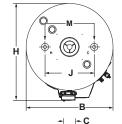
406

476

1313





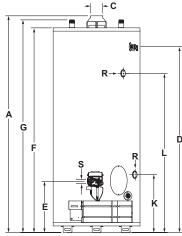


32

13

192

32



Model ULG2100H803N

General:

Meets NAECA or EPACT Requirements, as applicable.

All gas water heaters are certified at 300 PSI test pressure (2068 kPa) and 150 PSI working pressure (1034 kPa). All gas connections are 1/2" (13mm). All models design-certified by CSA International (formerly AGA/CGA), ANSI standard Z21.10.3 (Z21.10.1 for 48 gallon) and peak performance rated.

Dimensions and specifications subject to change without notice in accordance with our policy of continuous product improvement. Suitable for Water (Potable) Heating and Space Heating.

Toxic chemicals, such as those used for boiler treatment, shall NEVER be introduced into this system. This unit may NEVER be connected to any existing heating system or component(s) previously used with a non-potable water heating appliance.





For field service, contact your professional installer or local Bradford White sales representative.

Sales 800-523-2931 = Fax 215-641-1612

Technical Support 800-334-3393 ■ Email techserv@bradfordwhite.com

Warranty 800-531-2111 ■ Email warranty@bradfordwhite.com

International: Telephone 1-215-641-9400 = Email international@bradfordwhite.com / www.bradfordwhite.com