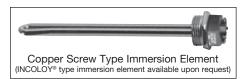


ElectriFLEX LD[™] (Light Duty) Commercial Lowboy Electric Water Heater



Photo is of LE120L3-3



Bradford White ElectriFLEX LD[™] Lowboy Electric Models Feature:

- Applications—Lowboy models are ideal for installations where space is at a premium and are perfect for tight installations such as a closet or under a counter.
- Fully Automatic Controls—Fast-acting surface-mount thermostats for automatic temperature control. Factory-installed sensitive manual reset energy cut-off for safety to prevent overheating.
- Direct Heat Transfer With Immersed Elements—Transfers heat directly and efficiently to the water. Screw-in style.
- Factory-Installed Hydrojet[®] Total Performance System—Cold water inlet sediment reducing device helps prevent sediment build-up in tank. Increases first hour delivery of hot water while minimizing temperature build-up in tank.
- Vitraglas[®] Lining—Bradford White tanks are lined with an exclusively engineered enamel formula that provides superior tank protection from the highly corrosive effects of hot water. This formula (Vitraglas[®]) is fused to the steel surface by firing at a temperature of over 1600°F (871°C).
- 1" Non-CFC Foam Insulation—Covers the sides and top of tank, reducing the amount of heat loss. This results in less energy consumption, improved operation efficiencies, and jacket rigidity.
- Water Connections—3/4" NPT factory-installed true dielectric fittings extend water heater life and ease installation.
- Factory-Installed Heat Traps—Design incorporates a flexible disk that reduces heat loss in piping and eliminates the potential for noise generation.
- Protective Magnesium Anode Rod—Provides added protection against corrosion for long trouble-free service.
- **Steel Tank**—Heavy gauge steel automatically formed, rolled, and welded.
- Field Convertible—Units are shipped from factory standard Three Phase, Non-Simultaneous and can be converted to Single Phase and/or Simultaneous operation in the field.
- Field Conversion Kits—Change voltage and kW in the field (see options on following page).
- **T&P Relief Valve Installed**—Side T&P is standard. Optional top T&P location is available and must be specified when ordering.



3 or 5-Year Limited Tank Warranties / 1-Year Limited Warranty on Component Parts. For more information on warranty, please visit www.bradfordwhite.com

For products installed in USA, Canada and Puerto Rico. Some states do not allow limitations on warranties. See complete copy of the warranty included with the heater.

MANUFACTURED UNDER ONE OR MORE OF THE FOLLOWING U.S. PATENTS: 5,682,666; 7,634,976; 5,660,165; 5,954,492; 6,056,542; 6,935,280; 5,372,185; 5,485,879; 5,574,822; 7,971,560; 7,992,526; 6,664,821; 6,442,178; 7,334,419; 7,866,168; 7,270,087; 7,007,748; 5,596,952; 6,124,216; 7,699,026; 5,341,770; 7,337,517; 7,665,211; 7,665,210; 7,063,132; 7,063,133; 7,559,389; 5,943,984; 8,082,888; 5,082,187; 6,212,387; 7,660,589; 5,576,1379; 7,409,292; 5,227,7171; 8,146,772; 7,485,341; 2,262,174. OTHER U.S. AND FOREIGIN PATENT APPLICATIONS PENDING. CURRENT CANADIAN PATENTS: 2,314,845; 2,504,824; 2,108,186; 2,143,031; 2,409,271; 2,548,958; 2,112,515; 2,476,685; 2,239,007; 2,092,105; 2,107,012. Vitraglas[®] and Hydrojet[®] are registered trademarks of Bradford White[®] Corporation.


Commercial Electric Water Heater

ElectriFLEX LD[™] Lowbov Electric Models

ElectriFLEX LD [™] Lowboy Electric Models Meet or exceed ASHRAE 90.1b (current standard) C.E.C. Listed									
Model Number	Capacity	Recovery 100°F Rise	A Floor to Heater Top	B Jacket Dia.	C Floor to Water Conn.	D Floor to T&P Conn.††	Approx. Shipping Weight		
	U.S. Imp. Gal. Gal.	U.S. Imp. GPH* GPH*	in.	in.	in.	in.	lbs.		
LE120L3-3†	19 16	18 15	243/4	18	26	19 ¹ / ₄ / 24 ⁷ / ₈	58		
LE130L3-3**	30 25	18 15	293/4	20	31	24 / 293/8	86		
LE140L3-3**	40 33	18 15	311/4	22	327/8	241/8/313/4	115		
LE150L3-3**	47 33	18 15	313/4	24	331/8	241/8/313/4	140		
Model Number	Capacity	Recovery 56°C Rise	A Floor to Heater Top	B Jacket Dia.	C Floor to Water Conn.	D Floor to T&P Conn.	Approx. Shipping Weight		
	Liters	Liters/ Hour*	mm.	mm.	mm.	mm.	kg.		
LE120L3-3†	72	68	629	457	660	489 / 632	26		
LE130L3-3**	114	68	756	508	787	610 / 746	39		
LE140L3-3**	151	68	794	559	835	613 / 806	52		
LE150L3-3**	178	68	806	610	841	613 / 806	64		

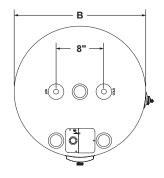
Specify wattage and voltage when ordering. Use chart below for maximum wattages at certain voltages. **Models include supplied insulation blanket (2" thick). Dimensions in charts above do not include blanket thickness. For 5 year models, change suffix "3" to "5". *Based on 4500W/4500W, Non-Simultaneous operation. NSF Kits available when ordering. †Exempt from ASHRAE 90.1b. †† All models feature side or top T&P location and must specify when ordering. "D" dimension listed as side/top.

Wattage Limitations for Non-Simultaneous						Recovery ▲ GPH Temperature Rise °F					
and Simultaneous	Voltage				Wattage	60	80	90	100	120	
Operation	120V	208V	240V	277V	480V	1500W	10	8	7	6	5
1500W / 1500W	yes	yes	yes	yes	yes	2000W	14	10	9	8	7
2000W / 2000W	no	yes	yes	yes	yes	2500W	17	13	11	10	9
2500W / 2500W	no	yes	yes	yes	yes	3000W	21	15	14	12	10
3000W / 3000W	no	yes	yes	yes	yes	3500W	24	18	16	14	12
3500W / 3500W	no	yes	yes	no	no	4000W	28	21	18	16	14
4000W / 4000W	no	yes	yes	yes	yes	4500W	31	23	21	18	15
4500W / 4500W	no	yes	yes	yes	yes	5000W	34	26	23	21	17
5000W / 5000W	no	yes	yes	yes	yes	5500W	38	29	25	23	19
5500W / 5500W	no	no	yes	no	no	6000W	41	31	28	25	21
6000W / 6000W	no	no	no	yes	yes						



С

Α



1 🗖

6

Di

D

m

Voltage and Wattage Conversion Kits

Simultaneous and Non-Simultaneous	Voltage									
Wattage	120V	208V	240V	277V	380V	480V				
1500W / 1500W	265-46409-01	265-46409-05	265-46409-13	265-46409-16	265-46409-24	265-46409-32				
2000W / 2000W	N/A	265-46409-06	265-46409-05	265-46409-17	265-46409-43	265-46409-33				
2500W / 2500W	N/A	265-46409-07	265-46409-06	265-46409-18	265-46409-25	265-46409-34				
3000W / 3000W	N/A	265-46409-08	265-46409-14	265-46409-19	265-46409-26	265-46409-35				
3500W / 3500W	N/A	265-46409-09	265-46409-07	N/A	265-46409-27	N/A				
4000W / 4000W	N/A	265-46409-10	265-46409-08	265-46409-20	265-46409-29	265-46409-36				
4500W / 4500W	N/A	265-46409-11	265-46409-09	265-46409-21	265-46409-30	265-46409-37				
5000W / 5000W	N/A	265-46409-12	265-46409-15	265-46409-22	265-46409-31	265-46409-38				
5500W / 5500W	N/A	N/A	265-46409-10	265-46409-40**	265-46409-44	265-46409-42**				
6000W / 6000W	N/A	N/A	N/A	265-46409-23	265-46409-45	265-46409-39				

Note: Above chart can be used to determine maximum wattage at certain voltages. **INCOLOY® element only.

Each kit will include two replacement elements, two gaskets, a rating plate overlay and one set of instructions. For water heaters with only one element, please retain the extra element and gasket as a service part.

General:

All models are exempt from NAECA requirements.

All models ETL listed. These heaters are wired inter-locking (Non-Simultaneous, Three Phase) 240V with two 4500W elements, unless otherwise specified. All water connections are 3/4" NPT (19mm). All electrical connections are 3/4" (19mm).

All models certified at 300 psi test pressure (2068 kPa) and 150 psi working pressure (1034 kPa.)

Dimensions and specifications subject to change without notice in accordance with our policy of continuous product improvement.



For U.S. and Canada field service, contact your professional installer or local Bradford White sales representative.

Sales 800-523-2931 • Fax 215-641-1670 / Technical Support 800-334-3393 • Fax 269-795-1089 • Warranty 800-531-2111 • Fax 269-795-1089 International: Telephone 215-641-9400 • Telefax 215-641-9750 / www.bradfordwhite.com

BRADFORD WHITE-CANADA® INC. Sales / Technical Support 866-690-0961 / 905-238-0100 • Fax 905-238-0105 / www.bradfordwhite.com

Built to be the Best™

©2016, Bradford White Corporation. All rights reserved.