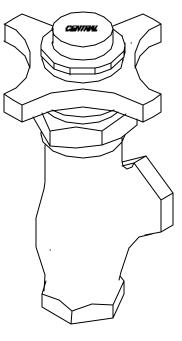
Central Brass

MANUFACTURING COMPANY 2950 East 55th St. Cleveland, Ohio 44127 Phone: (216) 883-0220 Fax: (216) 883-0875 www.CentralBrass.com

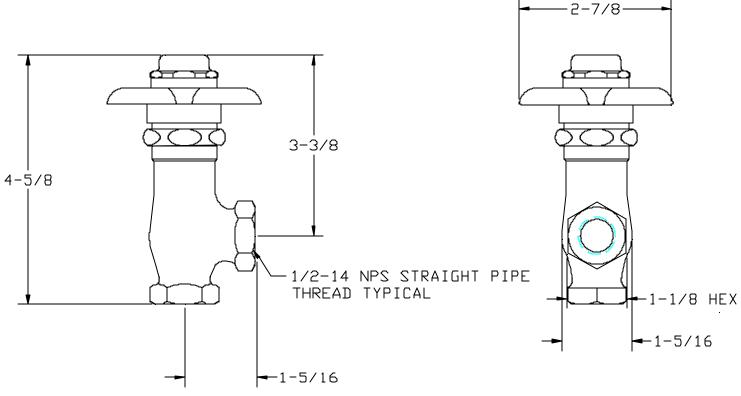
MODEL NO. <u>0333-1/2</u> SELF CLOSING ANGLE STOP

The self closing angle stop has a cast brass body with a replaceable seat. The faucet has a cam operated self closing stem that is lifted off the seat when the handle is rotated. The replaceable seat, stem, centerpiece, and four arm handle are all brass. The return spring is stainless steel. The packing is a reinforced nitrile rubber compound. The cam action roller bearings are brass. The angle stop has a polished chrome plated finish.

ASME A112.18.1M

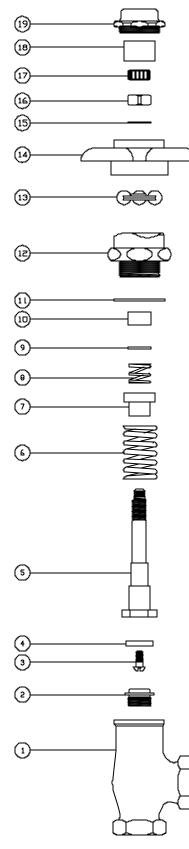


Installation Drawing



Central Brass

MANUFACTURING COMPANY 2950 East 55th St. Cleveland, Ohio 44127 Phone: (216) 883-0220 Fax: (216) 883-0875 www.CentralBrass.com



MODEL NO. 0333-1/2 SELF CLOSING ANGLE STOP

Parts Breakdown

| # | Part# | Description |
|----|------------|-------------------------------|
| 1 | 7062 | Brass Body |
| 2 | PF-59 | Brass Seat |
| 3 | 104-02 | Brass Seat Washer Screw CP |
| 4 | 904-N | Seat Washer |
| 5 | PF-7101-AF | Brass Stem |
| 6 | 1008-B | Stainless Steel Spring |
| 7 | PF-70-F | Brass Gland |
| 8 | 70-D | Stainless Steel Spring |
| 9 | PF-33-A | Brass Washer |
| 10 | 849-GN | Packing |
| 11 | 433-AN | Nylon Gasket |
| 12 | 7106-F | Brass Centerpiece |
| 13 | 71 | Brass Bearings |
| 14 | PF-6928-P | Brass Handle |
| 15 | 33-A | Brass Washer |
| 16 | 68-HX | Brass Nut |
| 17 | PF-67-AC | Celcon Samson Nut |
| 18 | 69-C | Celcon Sleeve |
| 19 | PF-7125 | Brass Handle Cap |
| 20 | 103-HSSS | Set Screw |
| | | (for vandal-resistant handle) |